

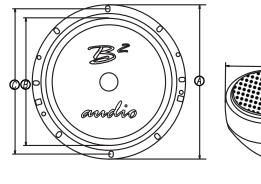
MODEL: ES 6.1



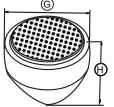
E

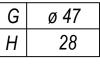
Ð

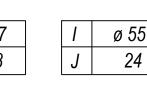
Product id: ES61CF12



A	ø 165
В	ø 142
С	ø 154







 $(\square)$ 

J

24

D	ø 104
Ε	66
F	5

 $\bigcirc$ 

Power handling\*: Sensitivity: Nominal impedance: Frequency response: DC Resistance (Re): Magnet weigth (Oz):

100 Watts 90.2 dB 4Ω 45 ~ 20.000 Hz 3.3Ω 20 Oz

 $\mathcal{B}^2$  and io

www.b2audio.com www.facebook.com/sweetlikedanish www.instagram.com/b2\_audio www.youtube.com/b2audio www.twitter.com/b2\_audio

\*It is essential that our speakers are given time to allow the suspension to soften up. Depending on usage, this may take several weeks. While this process is undergoing, it is not recommended to apply full amplification power according to the speakers specs. Once the moving parts have been broken in, the performance of your subwoofer will increase.